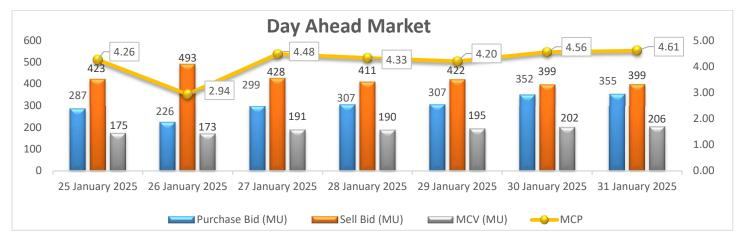
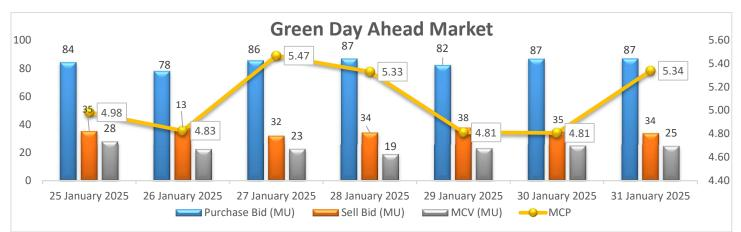


Power Market Snapshot: 31st January'25



Day Ahead Market Snapshot: Avg. MCP (31 January'25): Rs. 4.61/kWh

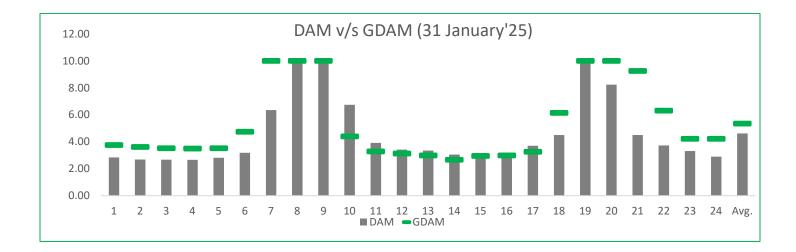
• <u>Purchase volume increased as compared to last day and there is no change in sell volume, resulting increase in</u> <u>the prices of Day Ahead Market.</u>



Green Day Ahead Market Snapshot: Avg. MCP (31 January'25): Rs. 5.34/kWh

• <u>Purchase volume is same as compared to last day and there is decrease in sell volume, resulting increase in the prices of Green Day Ahead Market.</u>

Energy Minds Power Solutions LLP Email: operations@energyminds.in Contact: +91- 9910499739, 7011170200



- For Renewable IPP's: Rates at 9-17 in DAM market are on higher side compared to GDAM market during the same trading hours. If suggestion to be made then place Bid in GDAM Market.
- For Thermal IPP's : Rates at 9-17 in DAM market are on higher side compared to GDAM market during the same trading hours.

✓ Sector Scenario:

| Particulars | 29 January'25 | 28 January'25 | % Change | |
|----------------------|---------------|---------------|----------|--|
| Energy Met(MU) | 4678 | 4665 | 0.3% | |
| Peak Met(GW) | 237.3 | 234.95 | 1.0% | |
| Outages(GW) | 48.35 | 47.57 | 1.6% | |
| Wind(MU) | 117 | 79 | 48.1% | |
| Solar(MU) | 432 | 438 | -1.4% | |
| Hydro(MU) | 271 | 282 | -3.9% | |
| Coal(MU) | 3840 | 3854 | -0.4% | |
| Total Generation(MU) | 5060 | 5044 | 0.3% | |

✓ <u>Weather Forecast</u> (Source: IMD)

- Maximum temperatures was recorded in some parts of Kerala.
- Minimum temperature was recorded in some parts of UP.
- Light to moderate rainfall expected over some parts of UK,HP,Haryana,Punjab,UP.
- Dense fog expected over some parts of WB,Odisha,UP,Bihar .

Energy Minds Power Solutions LLP Email: operations@energyminds.in Contact: +91- 9910499739, 7011170200

• Upcoming Tender Schedule :

| Upcoming Any Day Single Sided Contracts (Reverse Auctions) | | | | | | | | | | | | |
|--|----------|----------|----------------|----------------|---------------------|-------------------------|---------------------------------|-------------------------|-------------------------------|--|--|--|
| S No. | Platform | Utility | Period | Duration | Quantum (MW/MWH) | Min.Quantum (MW/MWH) | Interest End Date (End Time) | RA Date (Start Time) | Allocation Date (End Time) | | | |
| | | | | | | | 03 February 2025 | 03-02-2025 | 05-02-2025 | | | |
| 1 | All | RUV & IT | 7 to 28 Feb'25 | 6:30 to 20:30 | 500 | 25 | 10:59 hrs | 12:00 hrs | 17:00 hrs | | | |
| | | | | | | | 31 January 2025 | 31-01-2025 | 03-02-2025 | | | |
| 2 | All | GUVNL | 6 to 28 Feb'25 | 16:30 to 19:30 | 240 | 20 | 11:59 hrs | 13:00 hrs | 15:00 hrs | | | |
| | | | | | | | 31 January 2025 | 31-01-2025 | 03-02-2025 | | | |
| 3 | All | GUVNL | 6 to 28 Feb'25 | 07 to 10 hrs | 240 | 20 | 11:59 hrs | 13:00 hrs | 15:00 hrs | | | |
| | | | | | | | 03 February 2025 | 03-02-2025 | 07-02-2025 | | | |
| 4 | All | DVC | March'25 | Seller Profile | 250 | 5 | 11:59 hrs | 14:00 hrs | 18:00 hrs | | | |
| | | | | | | | 03 February 2025 | 03-02-2025 | 07-02-2025 | | | |
| 5 | All | DVC | March'25 | RTC | 100 | 5 | 11:59 hrs | 14:00 hrs | 18:00 hrs | | | |